

Rec. zool. Surv. India: 116(Part-3): 197-200, 2016

DESCRIPTION OF A NEW SPECIES OF GOLLUMIELLA HEDQVIST (HYMENOPTERA: EUCHARITIDAE) FROM THE SOUTHERN WESTREN GHATS, INDIA

P. GIRISH KUMAR AND P.M. SURESHAN

Western Ghat Regional Centre, Zoological Survey of India, Jafer Khan Colony, Eranhipalam, P.O., Kozhikode, Kerala-673006, India E-mail: kpgiris@gmail.com; pmsuresh43@gmail.com

ABSTRACT

A new species of eucharitid wasp, namely, *Gollumiella metallica*, sp. nov., is described from the tropical evergreen forests of Silent Valley National Park of Southern Western Ghats, Kerala, India. An updated checklist of species of Indo-Pacific genus *Gollumiella* Hedqvist is also provided.

INTRODUCTION

The genus Gollumiella was erected by Hedgvist (1978) based on the type species Gollumiella longipetiolata Hedqvist from Philippines. The genus belongs to the tribe Eucharitini of the subfamily Eucharitinae (Heraty, 2002). At the time of its description, Gollumiella included only a single species, G. longipetiolata Hedqvist, which was placed as a junior synonym of Losbanus Ishii by Bouček (1988). Gollumiella was resurrected by Heraty (1992) in his revision of Gollumiella from the Indo-Pacific Region. The genus includes 9 species worldwide of which 2 species are reported from the Indian subcontinent (Heraty, 2002 & 2004; Noyes, 2015). In this paper, a new species, Gollumiella metallica, sp. nov., is described based on one specimen, which is the first record of the genus from the peninsular India. Affinities of the new species with the closely related species are provided with an updated checklist of the species of Gollumiella.

The holotype is deposited in the 'National Zoological Collections' of the Western Ghat Regional Centre, Zoological Survey of India, Kozhikode (= Calicut), India (ZSIK).

MATERIAL AND METHODS

The holotype is collected with a sweep net from the tropical evergreen forest patch of Poochipara of Silent Valley National Park of South Western Ghats, Kerala, India. It is examined under LEICA M60 stereozoom microscope and images captured with the camera model LEICA DFC-450. The drawings were done using the drawing tube of the same Leica microscope. All efforts to obtain more specimens of this new species both by field collection and through loan from museums did not succeed.

Abbreviations used for the terms used in the text: F = Flagellar segments; OOL = Ocellocular line; PMV = Postmarginal vein; POL = Postocellar line; SMV = Submarginal vein; SSS = Scutoscutellar sulcus; STV = Stigmal vein.

1. Gollumiella metallica sp. nov.

(Figures A & B; Images 1-6)

Diagnosis: This new species can be distinguished from all other species of Gollumiella




Image 1. Gollumiella metallica sp. nov. Holotype female.

Body profile

198 Rec. zool. Surv. India

by the combination of the following characters: Head metallic bluish green; antenna and legs including coxae yellow; mesosoma brownish yellow except dorsal part dark brown; F1 as long as broad, more than half length (0.6×) of F2; eyes separated by 1.24× their height; petiole curved ventrally in profile and completely smooth; head subcircular in frontal view; scape length 0.72× eye height; anterior tentorial pit and clypeogenal suture distinct; scape not reaching median ocellus; F1 and F2 distinctly separated; STV and PMV short and indistinct.

Female: Holotype (Image 1). Length 2.0 mm. Head metallic bluish green; mesosoma brownish yellow except dorsal part dark brown; gaster dark brown except ventre yellowish brown; antennae, legs and petiole yellow; tarsal claws brown; wings hyaline, venation clear (not coloured), except SMV pale brown.




Image 2. *Gollumiella metallica* sp. nov. Holotype female. Head frontal view



Image 3. *Gollumiella metallica* sp. nov. Holotype female. Head dorsal veiw

Head subcircular, 1.18× as broad as high (Image 2); POL 0.71 × OOL (Image 3); face broadly rounded and smooth with scattered fine setae; gena slightly rounded in frontal view; occiput




Image 4. *Gollumiella metallica* sp. nov. Holotype female. Mesothorax dorsal view




Image 5. *Gollumiella metallica* sp. nov. Holotype female. Mesosoma profile view


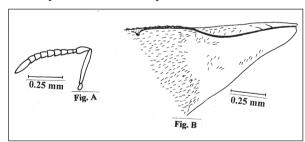


Image 6. *Gollumiella metallica* sp. nov. Holotype female. Metasoma

glabrous, with faint transverse aciculate sculpture, dorsal angle with vertex broadly rounded; clypeus sub-rounded apically with scattered fine setae; anteclypeus narrow with a row of fine apical setae directed over mouthparts; anterior tentorial pit and clypeogenal suture distinct; eyes separated by 1.24× their height; malar space 0.54× height of eye. Antenna 11-segmented (Fig. A); scape cylindrical, reaching 0.82× distance to median ocellus; scape length 0.72× eye height; funicle 8-segmented; F1 more than half (0.6×) length of F2; F1 and F2 distinctly separated; flagellum 0.72× height of head, moderately setose with long decumbent setae.

Mesosoma with shallow, rugose-alveolate sculpture (Images 4 & 5); SSS narrow, transversely carinate; scutellum longer than broad; frenal carina shallowly emarginate medially. Forewing (Fig. B) 2.09× as long as broad, 2.91× as long as mesothorax; speculum open basally; veins poorly defined; SMV with a few minute setae in proximal third; STV short and as long as broad; PMV short and indistinct; hindwing with 3 hamuli. Legs with coxae smooth and globose; hind coxa only slightly longer than broad; hind femur sparsely setose dorsally; tibia moderately setose.



Metasoma (Image 6): Petiole 2.36× as long as hind coxa, 0.92× as long as hind femur, narrow, ventrally curved in lateral view, glabrous over entire length; hypopygium and ovipositor not visible in the holotype.

Male: Unknown.

Hosts and Biology: Unknown.

Material examined: Holotype ♀, INDIA: Kerala, Palakkad district, Silent Valley National Park, Poochipara (11°06′48.17″N 76°25′12.23″ E; elev. 1073 m), 21.ii.2013, Coll. P. M. Sureshan & Party (ZSIK Regd. No. ZSI/WGRS/I.R-INV.5287).

Distribution: India: Kerala.

Etymology: The species is named after the word "metallica" (itself derived from the Latin 'metallum' for metallic), in reference to the metallic bluish green head.

Discussion: The new species keys to G. antennata in Heraty (1992) in having: (1), The petiole curved ventrally in profile and completely smooth; (2), head subcircular in frontal view; and (3), antenna and legs including coxae yellow. But it distinctly differs from G. antennata in having: (1), head metallic bluish green (in G. antennata dark brown to black with faint metallic reflections): (2), mesosoma brownish yellow except dorsal part dark brown (in G. antennata mesosoma entirely dark brown to black); (3), F1 as long as broad, more than half length $(0.6\times)$ of F2 (in G. antennata F1 broader than long, less than half length of F2); and (4), eyes separated by 1.24× their height (in G. antennata eyes separated by $1.6-1.9 \times$ their height).

Checklist of species of the genus *Gollumiella* Hedqvist, 1978

- (1). G. antennata (Gahan, 1940) India: West Bengal. Elsewhere: Bangladesh; China: Hong Kong; Hawaii; Indonesia: Java; Laos; Malaysia; Singapore; Sri Lanka; Thailand; Vietnam.
- (2). *G. buffingtoni* Heraty, 2004 China: Beijing; Japan.
- (3). *G. darlingi* Heraty, 2004 Indonesia: Kalimantan.
- (4). *G. guineensis* Heraty, 1992 Indonesia: West Papua; Papua New Guinea: Bismarck Archipelago.
- (5). *G. infuscata* Heraty, 1992 Malaysia: Sarawak.
- (6). *G. longipetiolata* Hedqvist, 1978 India: Uttarakhand, West Bengal. *Elsewhere*: China: Guangdong; Indonesia: Java, Kalimantan; Japan; Malaysia: Peninsular; Nepal; Philippines; Singapore; Thailand; Vietnam.
- (7). *G. metallica* Girish Kumar & Sureshan, sp. nov. India: Kerala.
- (8). *G. minuta* (Bouček, 1988) Australia: Queensland.

200 Rec. zool. Surv. India

(9). *G. neopetiolata* Heraty, 1992 — Indonesia: West Papua; Malaysia: Sarawak; Philippines.

(10). *G. ochreata* Heraty, 2004 — Malaysia: Peninsular.

ACKNOWLEDGEMENTS

We are grateful to Dr. Kailash Chandra,

Director-in-Charge, Zoological Survey of India Kolkata, for providing facilities and encouragement. Thanks are also due to the Chief Wildlife Warden, Kerala, and the forest Officials of Silent Valley National Park for granting the permission for faunistic surveys and specimen collection and various helps rendered during the field work.

REFERENCES

- Bouček, Z. 1988. Australasian Chalcidoidea (Hymenoptera). A Biosystematic Revision of Genera of Fourteen Families, with a reclassification of Species. Wallingford: C.A.B. International, 832 pages.
- Hedqvist, K.J. 1978. Some Chalcidoidea collected in the Philippines, Bismark and Solomon Islands, II Eucharitidae, with keys and check-lists to Indo-Australian genera (Insecta: Hymenoptera). *Steenstrupia*, **4**: 227-248.
- Heraty, J.M. 1992. Revision of the genera *Gollumiella* Hedqvist and *Anorasema* Bouček (Hymenoptera: Eucharitidae). *Invertebr. Taxon.*, **6**: 583-604.
- Heraty, J.M. 2002. A revision of the genera Eucharitidae (Hymenoptera: Chalcidoidea) of the world. *Mem. Am. Entomol. Inst.*, **68**: 1-367.
- Heraty, J.M. 2004. Three new species of *Gollumiella* Hedqvist (Hymenoptera: Eucharitidae). *Zootaxa*, **497**: 1-10.
- Noyes, J.S. 2015. Universal Chalcidoidea Database. World Wide Web electronic publication. http://www.nhm.ac.uk/chacidoids (Accessed on February, 2016).

Manuscript Received: 7th March, 2016; Accepted: 21st September, 2016.