# Trade openness and women participation in the labor market: evidence from South Asia

## Liton Chandra Voumik

Lecturer, Department of Economics, Noakhali Science and Technology University, Bangladesh litonvoumik@gmail.com

#### Abstract

**Objectives**: This study seeks to investigate the impact of trade openness on women labor force participation in South Asian countries. Thus, a country that is exporting female labor stuff is actually recruiting more female labor and enlarges employment opportunity of female labors.

**Methods/ Statistical analysis:** To analyze the characteristics of trade and labor market in South Asia, we empirically study the main determinants of female employment and female employment in different sectors like agriculture, industry, and service over the period, 1991 and 2017, using panel data. The model was estimated by Multiple Linear Regression method with countries fixed effects. This study also controls GDP per capita, women literacy rate, urban population, unemployment rate, male labor force participation and other attributes.

**Findings**: We examined the impact of the 90s trade liberalization in most of the South Asian countries on female labor force participation, employment, and empowerment. While on aggregate the female labor force participation rate in South Asian countries increased from 32 to 53%, the findings showed that trade openness made a faster increase in female labor force participation not only in the whole economy also different subsectors. The paper also checks the robustness of a variety of different approaches in dealing with the various models to female labor force participation in various sectors. Our findings expose that, trade openness increases the women participation in the service and industrial sector, but it decreases the number of women working in the agricultural sector. The paper also inspects both push and pull factors induced or not women to join the labor market.

**Applications:** This study will contribute in several ways to the academic work and policy debate on the gender effects of trade liberalization. While these analyses can be useful to inform policymakers for optimal trade reforms. The paper also suggests the government will apply the effective rate of protection (ERP) to change trade policy so that women participation in the labor market will accelerate.

Keywords: Trade Openness, Women Participation, International Trade.

#### 1. Introduction

Women participating in economic activities in an ongoing fact across advanced, developing (particularly South Asian) and underdeveloped countries. UNDP, 2013 and World Economic Forum, 2014 declared that women are increasingly distinguished as the wheeler of sustainable economic development. South Asian countries play an excellent context to study the impact of trade openness on female labor market outcomes. South Asian Countries' labor force survey, 2010 showed that economically active women population is 910.67 millions, and female labor force is 430.72 millions. On the other hand, women out of labor force are 470.95 millions [1]. Once some South Asian countries (India, Bangladesh, Nepal, and Sri Lanka) was protected counties in the world, their government embarked on some policies, yet gradual, tariff reductions after the 1980s, opening export processing zones (EPZs) in 1990s, focusing export-oriented economy in 1990s as a response to GATT, WTO, and WB negotiations. It has been widely acknowledging that these reforms had profound effects on widening labor markets, poverty reduction, increasing wages, economic growth, exports, and other outcomes [2-3]. So, trade policy reform has expanded South Asian economy's size as well as labor force participation.

I will not only estimate the effects of trade liberalization on female labor market participation, but examine a wider range of female labor market outcomes (including employment in different sectors such as services, industries, and agricultures). The focus of this study is to understand channels through which two major economic factors, international trade, and female labor force participation, are connected.

#### 2. Trade openness and women welfare

Through the free exchange of goods, capital, and services, countries can specialize according to their comparative advantage. Countries can concentrate on producing goods for export that they manufacture at comparatively lower costs and less resources and on importing goods that can be produced in another country more cheaply. Lower average cost can specialize industries and exploit economies of scale because exporting opens up a bigger market and enables the production of more goods. As a result, industries distribute resources more efficiently, achieve economic of scale, and attain higher productivity, which boosts the value of national output, GDP, exports, and thus real income. There are two channels in which trade openness could improve the welfare of women. These are higher income for the countries on the macro level, and higher income for women on the micro level. First, trade openness could increase countries' revenues, growth, and per capita income and thus let governments provide more public goods, security, and welfare services. In a macro perspective, if higher levels of trade generate more income for the country, then trade changes the capacity of governments to meet the needs of the population: for example, for social protection, schools, and health facilities. On the other hand, in the micro level trade openness could improve individuals by improving their wage, average income, overtime opportunity, and employment opportunity. Trade openness could improve the industrialization, investment, and production in various ways. That improves the welfare of women. Particularly, as women's wage, employment opportunities, education, job security goes up, the opportunity cost of skipping labor market for the sake of house works, child bearing, and leisure increasing [4-5].

### 3. Literature survey

Table 1 shows that trade openness can influence female labor market outcomes through a variety of channels. Most of the literatures show that both push and full factors related with trade openness induced women to join the labor force.

Ref	Short Description	Data Description	Key Regression
In [6]	They find different outcomes for	The authors collected a unique	Dependent Variable is FLFP;
	different age groups. When paid	country-level dataset of female	Independent Variables are age,
	maternity leave exists women are more	labor force participation, several	education, GDP, services, religions,
	likely to participate in the labor market.	age groups and selected indicators	maternity, health, and others.
		that can be attributed to the 117	
		countries.	
ln [7]	Investigates the impact of Brazil's trade	Data collected from Brazil National	Dependent Variable is female labor
	liberalization on labor force participation	Household Sample Survey (PNAD),	market outcomes and Independent
	of women. Findings suggest that both	and Brazilian Census Bureau.	Variables are trade protections and
	push and pull factors encouraged		time varying control variables
	women to join the labor force.		
ln [8]	The findings indicate that increased	The authors use five rounds of	Dependent Variable is Difference
	international trade significantly	Pakistan's Census data and two	between male and female LFPR in
	decreases the gap between male and	recent nationwide Labor Force	occupational category; Independent
	female labor force participation on	Surveys (2002–2003 and 2006–	variables are trade openness,
	average across all occupations.	2007)	different categories of profession.
In [9]	Their findings reveal that trade	The data sources contain industrial	Dependent Variable is measured as
	liberalization would make it more	Statistics and also numerous	total employment in each firm,
	problematic for female workers to	reports published by the Mauritius	Independent Variables are male-
	negotiate wage increases in the long run	Export Processing Zone Association	female ratio, wage, and

Table 1. Related literature reviews

	as these may entail significant employment cuts in the Export Processing Zone (EPZ).	(MEPZA).	liberalization dummy
In 10]	They find the relationship between economic globalization and women's status varies by type and era. Also economic globalization is associated with improved women's status	The authors used a pooled cross- sectional time-series dataset composed of 130 countries for the years 1982 to 2003	Dependent Variable is women status; Independent Variables are trade openness, FDI, portfolio investment, and economic development.
In [11]	This paper analyzes the impact of export-oriented growth strategy on female labor force participation and employment in urban Turkey.	The data from the two rounds of the Household Labor Force Surveys conducted by the State Institute of Statistics of Turkey (SIS).	The author applied Probit model. Dependent Variable is female labor force participation, Independent Variables are- age, married, GDP, and GDP growth.
In [12]	He finds positive effects of trade (exports to GDP, import penetration) on female labor force participation in non- OECD countries, but negative effects in OECD countries, on the basis of GMM estimations for 1970 to 2000.	The data is cross-section, based on 134 countries	Dependent Variable is here women wellbeing, Independent Variables are globalization index, women schooling, women health and others
In [13-14]	She found that trade liberalization affected on firm-level employment and wages.	The data used here are plant level data from Annual Industrial Survey	The dependent variable is real annual earning, independent variables are average wage, tariff, price of raw materials,

Source: Collection from various literatures

## 4. Theory and Literature

The theory relies on an assumption concerning labor supply that is consistent with comparative advantage between male and female labor supply. Trade openness pushes manufacturing industries to export in South Asian Countries because of lower production cost. The lower production cost seeks lower labor cost. In most of the south Asian countries, women labors' wage is cheaper than male. Previously south Asian women are largely excluded from access to paid industries, manufacturing, or services work. Trade openness provided more women with the paid wage for formal and informal sectors. Another channel is the trade openness promotes economic growth, aids poverty alleviation and enhancing gender equality and reducing wage gap that increases the women participation in the job market.

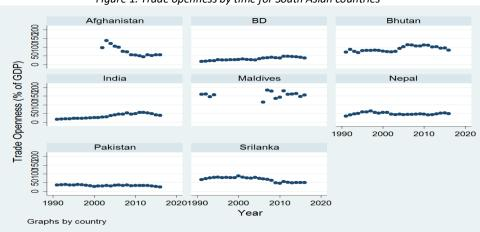
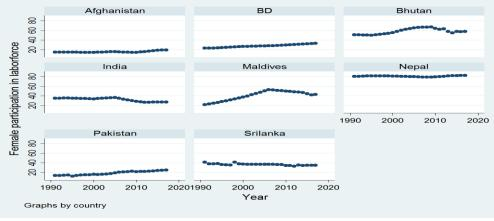


Figure 1. Trade openness by time for South Asian countries

Source: Author's calculation

Figure 2. Female labor force participation rate by time for South Asian countries



Source: Author's calculation

Figure 1-2 represent the trade openness and female labor force participation in different countries. Figure 1 shows trade openness fluctuating. On the other hand, female participation in labor force shows an upward trend.

#### 5. Data and Descriptive evidence

The data for this paper are drawn from several data sources. First, I use world development indicator (WDI) for most of the cases. My second data sources consist of data on GDP, female literacy rate, and female unemployment rate from specific countries' Government Bureau of Statistics (GBS). The enrolment in education data was collected from UNICEF education database. The population dataset was collected from world population data.

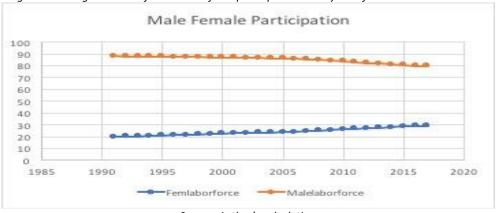


Figure 3. Average male and female labor force participation rate by time for South Asian countries

Source: Author's calculation

Figure 3 represents the male and female participation rate in the labor market. Figure 3 shows the female participation rate in the labor market is in increasing trend. On the other hand, the male participation rate in the labor market is in the decreasing trend. Figure 4 represents the female labor force participation in different sectors. Figure 4 shows the female participation rate in agricultural sectors is in decreasing trend. On the other hand, the female participation rate in the industry and service sectors is in increasing trend. Figure 5 represents the male labor force involvement rate in different sectors. Figure 5 shows the male involvement rate in agricultural sectors is in decreasing trend. On the other hand, the male involvement rate in the industry and service sectors. Figure 5 shows the male involvement rate in agricultural sectors is in increasing trend.

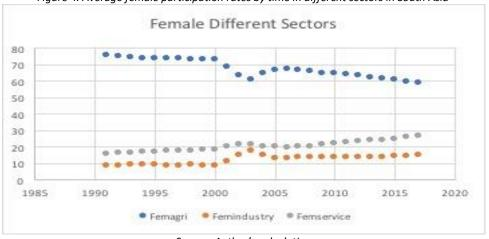


Figure 4. Average female participation rates by time in different sectors in South Asia

Source: Author's calculation

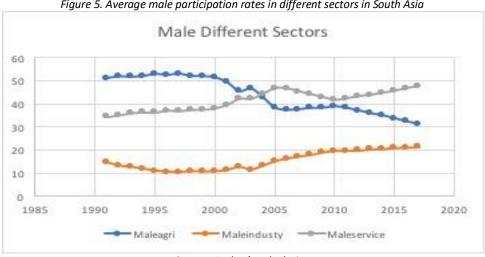


Figure 5. Average male participation rates in different sectors in South Asia

Source: Author's calculation

#### 6. Empirical framework

I estimate the reduced-form relationship between trade openness and female participation in labor market using two different data constructs. The first I aggregated all South Asian countries data and constructed a country level panel dataset and estimate the following baseline specification:

WPR<sub>c,t</sub>=  $\alpha$  +  $\beta$ TO<sub>c,t</sub>+  $\gamma$ X<sub>c,t</sub>+ $\mu$ <sub>c</sub>+ $\delta$ <sub>t</sub>+ $\epsilon$ <sub>c,t</sub> .... ... ... ... (1)

WPR<sub>ct</sub> is the women participation rate in a different year (t) in different countries c, TO<sub>c,t</sub> is trade openness measure.  $\beta$  here is the parameter estimate of interest. X<sub>c,t</sub> is other attributes that can affect women labor force participation. To estimate with ambiguity regarding the treatment of the non-tradable sector and to explore the robustness of our results, I will estimate several different versions of equation (1). To be here trade openness measure, the trade openness is total export and import percentage of GDP. Bhere is the main parameter of estimate. The impact of trade openness on female labor market outcome:

Table 2 shows that there is a positive and significant relationship between trade openness and women participation in the labor force. When we control other variables the magnitude of coefficient decreased but still significant

Table 2. Baseline model (the estimation result for equation 1) Female labor force participation rate

Table 2. Baseline model (the estimation result for equation 1) remaie labor force participation rate							
Trade Openness	0.173**	0.146**	0.0945*(2.02)	0.0685*(1.28)	0.0862(1.50)		
	(2.77)	(2.73)					
GDP per capita		0.00108	0.00324**(2.89)	0.00349**(2.80)	0.00345**(2.76)		
		(0.95)					
Urban population			-1.511***(-7.94)	-1.539***(-7.34	-1.504***(-7.03)		
Enrolment in				-2.86e-08(-0.35)	-2.59e-08(-0.32)		
education							
Male labor force					-0.275(0.86)		
participation rate							
Constant	33.28***	32.62***	69.76***(13.01)	72.82***(12.41)	48.43(1.67)		
	(11.28)	(10.75)					
Ν	186	186	186	163	163		

t statistics in parentheses \* p< 0.05, \*\* p < 0.01, \*\*\* p < 0.001

Source: Author's calculation

Source. Author's culcul

Log Trade Openness	10.64***	15.24***	7.951**(2.84)	9.609*(2.42)	8.956*(2.24)
	(3.90)	(4.84)			
Log GDP per capita		5.333**	5.217*(2.56)	6.519**(2.76)	7.378**(3.01)
		(-2.78)			
Log Urban population			-39.55***(8.59)	-42.42***(-7.93)	-40.48***(-7.29)
Log Enrolment in education				1.080 (1.25)	0.420(0.42)
Male labor force participation rate					0.531(1.28)
Constant	-1.997	15.27	100.9***(6.97)	80.76**(3.04)	37.03(0.85)
	(-0.18)	(1.23)			
Ν	186	186	186	163	163

t statistics in parentheses \* p< 0.05, \*\* p < 0.01, \*\*\* p < 0.001

Source: Author's calculation

Table 3 shows that there is a positive and significant relationship between log of trade openness and women participation in the labor force. Also, log of GDP per capita has positive impact on labor force participation rate.

Log Trade Openness	0.392***	0.329***(4.15)	0.139*(2.01)	0.154(1.91)	0.153(1.82)
	(4.32)				
Log GDP per capita		-0.0435 (-0.90)	0.231*** (4.58)	0.234*** (4.31)	0.233*** (3.88)
Log Enrolment in education			-1.030***(-9.01)	-1.075***(-8.65)	-1.075***(-8.62)
Log Urban population				3.03e-09 (1.55)	3.02e-09 (1.53)
Male labor force participation rate					-0.000334(-0.04)
Constant	2.401***	2.542***	4.772*** (13.27)	4.825*** (12.11)	4.862*** (4.49)
	(8.87)	(8.13)			
Ν	186	186	186	163	163

Table 4. Log-log model (Log of Female labor force partic	ipation rate)
--	---------------

t statistics in parentheses

\* p< 0.05, \*\* p < 0.01, \*\*\* p < 0.001

Source: Author's calculation

Table 4 shows the log-log model. The coefficient of log-log model displays the elasticity of our women participation and trade openness. In other explanations, the coefficient is here shows the percentage change of women participation rate for a percent change in trade openness. In our model 1, if trade openness goes up by 1%, women participation rate goes up by 39%. Table 5 shows interaction terms' coefficients.

The joint effect of log of trade openness and GDP per capita is positive and significant. On the other hand, the joint effect of log of trade openness and enrolment is negative and insignificant.

5 5		, ,		
log (Trade Openness)	10.64***	8.98**	7.951**	6.716*
	(3.90)	(3.52)	(2.84)	(2.05)
Log (Enrolment in education)			-8.59 (0.25)	-7.94
				(1.96e-08)
Log (Trade Openness*		2.492* (2.12)		
GDP per capita)				
Log (Trade Openness* Enrolment)			217(.56)	
Constant	-1.997	27.14***	100.9***	106.7***
	(-0.18)	(4.25)	(6.97)	(6.58)
Ν	186	186	186	163

t statistics in parentheses

\* p< 0.05, \*\* p < 0.01, \*\*\* p < 0.001

Source: Author's calculation

Effect of Trade Openness on women participation rate in different sectors:

WPR<sub>j,c,t</sub>=  $\alpha$  +  $\beta$ TO<sub>j,c,t</sub>+  $\gamma$ X<sub>j,c,t</sub>+ $\mu_c$ + $\pi_j$ + $\delta_t$ + $\epsilon_{c,t}$  .... ... ... ... ... (2)

I included three sectors in the equation (2). To find out how much effect of trade openness on the women participation in agriculture, industry, and service sectors I applied equation (2).

Table 6. Women participation rate in	n agriculture (Log of female labor ford	ce participation rate in agriculture sector)
rubic of tronnen participation rate n	ragilealeare (Log of Jennale rabor Jore	ce participation rate in agriculture sectory

Log (Trade Openness)	431***	-0.344***	-0.327***	-0.328***	-0.242***
	(-9.90)	(-5.07)	(-4.59)	(-4.08)	(-5.73)
Log (GDP per capita)		-0.449***	-0.473***	-0.484***	-0.608***
		(-10.89)	(-9.14)	(-8.93)	(-11.01)
Log(Urban population)			0.0904 (0.77)	0.0887 (0.72)	0.0642 (0.56)
Log (Enrolment)				-1.38e-10(-0.07)	-8.50e-10(-0.47)
Male labor force Participation					-0.0433***(-5.30)
Constant	6.928***	8.383***	8.188***	8.283***	13.18***
	(23.38)	(31.38)	(22.21)	(20.86)	(13.25)
N	558	558	558	489	489

t statistics in parentheses

\* p < 0.05, \*\* p < 0.01, \*\*\* p < 0.001

Source: Author's calculation

Log (Trade Openness)	0.177* (2.12)	0.108* (-2.52)	0.09* (-2.41)	0.046 (-1.45)	0.0204 (-1.97)
Log (GDP per capita)		0.446*** (8.91)	0.448*** (7.12)	0.450*** (6.65)	0.388*** (5.24)
Log (Urban population)			-0.00784(-0.05)	-0.0942(-0.61)	-0.107(-0.69)
Log (Enrolment)				5.28e-09* (2.16)	4.92e-09* (2.03)
Male labor force					-0.0218* (-2.00)
Constant	1.713*** (5.10)	0.267 (0.82)	0.284 (0.63)	0.251 (0.51)	2.724* (2.04)
N	558	558	558	489	489

Table 7. Women participation rate in industry (Log of female labor force participation rate in industrial sector)

t statistics in parentheses

\* p< 0.05, \*\* p < 0.01, \*\*\* p < 0.001 Source: Author's calculation Table 6 shows the effect of trade openness on women participation rate in agricultural sectors. We run a full model for women participation rate in agriculture, combining the models of GDP per capita, urban population, enrolment, and male participation rate (Table 6). Of the economic variables, the negative effect of trade openness on women participation in the agricultural sector is now significant. There are also significant effects of male labor force participation on women participation in labor market. Male participation has negative on women participation in agriculture sectors.

Table 7 shows the effect of trade openness on women participation rate in industrial sectors. We run a full model for women participation rate in the industry, combining the models of GDP per capita, urban population, enrolment, and male participation rate (Table 7). The economic variables, the positive effect of trade openness on women participation in the industrial sector is now significant for model 1, 2, and 3 (5% significant level). There are also significant effects of GDP per capita, enrolment, and male labor force participation.

rubie o: wonnen p			ig of female labor for		i service sector)	
Log (Trade Openness)	g (Trade Openness) 0.488***		0.0688	0.0565	0.000837	
	(7.73)	(1.73)	(1.38)	(1.00)	(-0.01)	
Log (GDP per capita)		0.470***(16.25)	0.490***(13.48)	0.497***(13.02)	0.435***(10.71)	
Log (Urban population)			-0.0728(-0.89)	-0.0363(-0.42)	-0.0485(-0.57)	
Enrolment				-2.80e-09(-2.04)	-3.16e-09(-2.37)	
Male labor force					-0.0216***(-3.60)	
Constant	1.011***	-0.511**	-0.353	-0.458	1.989**	
	(4.00)	(-2.73)	(-1.37)	(-1.64)	(2.72)	
Ν	186	186	186	163	163	

Table 8. Women participation rate in service sector (Log of female labor force participation rate in service sector)

t statistics in parentheses

\* p< 0.05, \*\* p < 0.01, \*\*\* p < 0.001

Source: Author's calculation

Table 8 shows the effect of trade openness on women participation rate in service sectors. We run a full model for women participation rate in service, combining the models of GDP per capita, urban population, enrolment, and male participation rate (Table 8). Of the economic variables, the positive effect of trade openness on women participation in the service sector is now significant for model 1 and 2. There are also significant effects of GDP per capita and male participation in labor force. GDP per capita has positive impact and male participation in labor force has negative impact.

## 7. Conclusion

While there is a vast amount of literature analyzing the impacts of trade reform and trade openness on GDP, growth, development, other macroeconomic variables, very little is known about the women participation rate effects of trade openness. The main purpose of this paper is to fill this gap by analyzing the trade openness in South Asian countries on female labor force participation rate. Although few works have already been done about foreign direct investment and international trade and its impact on women's lives, more research is needed in this area. Once the South Asian region was one of the most heavily protected economies in the world until the first 1990s.

Female labor force participation in the South Asian region increased from 34 to 43% also I showed that trade openness made a faster increase in female labor force participation and employment. This study contributes in several ways to the academic literature, economists, and policy debate on the distributional, women empowerment, and gender effects of trade openness. Women participation in economic activities with trade openness unanimously as an indicator of progress. Also, a declining gender gap in the job market is arguably an important step towards equality between male and female in the job sectors. The empirical outcomes of this study suggest that trade openness created a new horizon for women.

Also, estimation shows that trade openness decreases female labor from the agriculture sector and creates a positive relationship with women participation in service and industry. It is established that, service and manufacturing sectors directly related to export. In the South Asian countries, the percentage of agriculture in GDP has been decreasing and the percentage of service and manufacturing in GDP has been increasing.

#### Appendix

Appendix 1. Summary statistics								
Variable	Obs	Mean	Std. Dev.	Min	Max			
Time	216	2004	7.806974	1991	2017			
Trade Openness	186	62.07171	37.39863	17.17158	184.0933			
Female labor force participation (%)	216	38.90346	20.774	12.50489	82.7681			
Female participation in agri (%)	216	62.12731	24.72127	3.7	89.5			
Female in industry (%)	216	14.06852	9.110236	1.5	42.9			
Female in service (%)	216	23.80694	17.13643	6.2	76.1			
Female unemployment (%)	216	6.42037	4.912059	1	23			
Male labor force participation (%)	216	81.54252	5.404639	67.30968	90.78352			
Male participation in agri (%)	216	46.08056	15.13954	10.6	78.8			
Male in industry (%)	216	16.85139	5.479951	4	28.6			
Male in service (%)	216	37.06389	12.27971	17	68.3			
Male unemployment (%)	216	3.703241	1.974898	0.6	10.3			
Total unemployment (%)	216	4.368981	2.606773	0.6	14.7			
Population	208	1.84E+08	3.60E+08	227000	1.32E+09			
Women total	208	8.89E+07	1.73E+08	110968	6.38E+08			
Men total	208	9.48E+07	1.87E+08	116032	6.86E+08			
Rural population (%)	208	74.05134	7.889866	53.46	90.82			
Urban population (%)	208	25.94866	7.889866	9.18	46.54			
GDP	198	1.61E+11	3.97E+11	2.35E+08	2.26E+12			
GDP per capita	198	1354.309	1750.474	117.4097	9875.278			
Export Good and Service	186	3.27E+10	9.01E+10	7.43E+07	4.72E+11			
Export Merchandise	208	2.00E+10	5.57E+10	5.27E+07	3.23E+11			
Export Service	176	1.06E+10	3.13E+10	5.17E+07	1.62E+11			
Export Food	158	25.48985	26.07928	2.643993	98.55777			
Import Merchandise	208	3.02E+10	8.37E+10	8.30E+07	4.90E+11			
Import Service	176	7.86E+09	1.83E+10	4.21E+07	9.59E+10			
Import Good and Service	186	3.99E+10	1.06E+11	1.00E+08	5.71E+11			
Import food	157	13.97486	5.628657	2.492372	25.59949			
Agriculture (% of GDP)	194	20.42365	10.08022	5.738111	44.8648			
Women Enrolment in education	162	9352709	1.90E+07	0	7.05E+07			

Source: Author's calculation

Countries	Income level	
Afghanistan	Low-Income Country	
Bangladesh	Lower Middle-Income Country	
Bhutan	Lower Middle-Income Country	
India	Lower Middle-Income Country	
Maldives	Low-Income Country	
Nepal	Low-Income Country	
Pakistan	Lower Middle-Income Country	
Sri Lanka	Lower Middle-Income Country	

#### Appendix 2. List of countries

## 8. References

- 1. Bangladesh Bureau of Statistics. http://203.112.218.65:8008/. Date accessed: 2013.
- 2. M. M. Rahman. Trade liberalization and gender gap: Bangladesh experience. In: ETSG 2011: 13th Annual Conference of the European Trade Study Group, Copenhagen, Denmark. Journal of Asian development study. 2011; 1-28.
- 3. M. M. Hoque, Z. Yusop. Impacts of trade liberalization on export performance in Bangladesh: an empirical investigation. South Asian Economic Journal. 2012; 13(2).
- 4. E. Henriette, A. Prskawetz. On the changing correlation between fertility and female employment over space and time. European Journal of Population/ Revueeuropéenne de Démographie. 2004; 20 (1), 35-62.
- 5. P.F. Apps, R. Rees. Household Saving and Full Consumption over the Life Cycle. Discussion Paper 280, IZA, Bonn. 2001.
- 6. J. Besamusca, K. Tijdens, S. Steinmetz, M. Keune. Working Women Worldwide. Age Effects in Female Labor Force Participation in 117 Countries. Elsevier. 2015; 74, 123-141.
- 7. I. Gaddis, J. Pieters. Trade Liberalization and Female Labor Force Participation: Evidence from Brazil. Institute for the study of labor. DP No. 6809. 2012; 1-40.
- 8. A. Hyder, J.R. Behrman. International trade openness and gender gaps in Pakistani labor force participation rates over 57 years. National University of Science and technology. Islamabad. PSC working paper series. 2012; 17(3), 367-382.
- 9. T.S. Ramessur, S.K. Sobhee. Impact of trade liberalization on labor conditions on the textile sector of Mauritius: the fate of female workers Vol. 9-2. Regional and Sectoral Economic Studies. 2009.
- 10. R. David, R. Gelleny. Women's status and economic globalization. International Studies Quarterly. 2007; 51(4), 855-876.
- 11. C. Baslevent, O. Onaran. The effect of export-oriented growth on female labor market outcomes in Turkey. World Development, Elsevier. 2004; 32(8), 1375-1393.
- 12. B. Margit. The effect of trade openness on women's welfare and work life. World Development. 2009; 37(6), 1027-1038.
- 13. A. Revenga. Employment and wage effects of trade liberalization: the case of Mexican manufacturing. *Journal of Labor Economics*. 1997; 15(3), 520-543.
- 14. M.M. Gray, M.C. Kittilson, W. Sandholtz. Women and globalization: A study of 180 countries, 1975–2000. International Organization. 2006; 60(2), 293-333.

The Publication fee is defrayed by Indian Society for Education and Environment (www.iseeadyar.org) Cite this article as:

Liton Chandra Voumik. Trade openness and women participation in the labor market: evidence from South Asia. Indian Journal of Economics and Development. August 2019, Vol 7 (8), 1-10.

Received on: 21/06/2019 Accepted on: 05/08/2019